### Q1 What school do you currently attend?

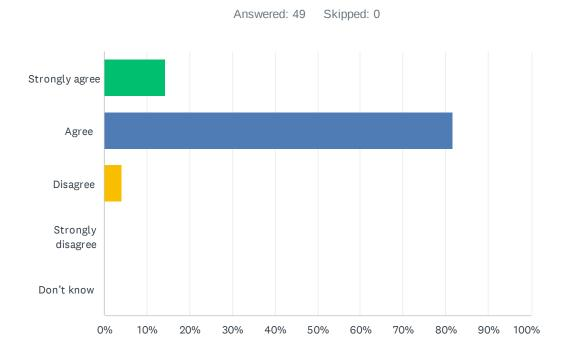
Answered: 49 Skipped: 0



#### 2023-24 EIPS Annual Feedback Survey: For Students

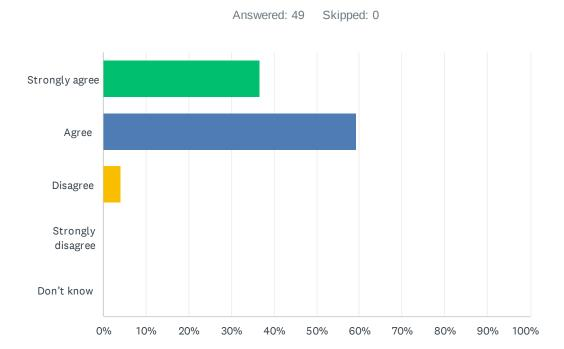
ANSWER CHOICES	RESPONSES	
Ardrossan Junior Senior High	0.00%	0
Bev Facey Community High	0.00%	0
Clover Bar Junior High	0.00%	0
F.R. Haythorne Junior High	0.00%	0
Fort Saskatchewan Christian	0.00%	0
Fort Saskatchewan High	0.00%	0
Fultonvale Elementary Junior High	100.00%	49
Lakeland Ridge	0.00%	0
Lamont High	0.00%	0
Next Step Fort Saskatchewan	0.00%	0
Next Step Sherwood Park	0.00%	0
Next Step Vegreville	0.00%	0
Rudolph Hennig Junior High	0.00%	0
Salisbury Composite High	0.00%	0
Sherwood Heights Junior High	0.00%	0
SouthPointe School	0.00%	0
Strathcona Christian Academy Secondary	0.00%	0
Vegreville Composite High	0.00%	0
TOTAL		49

#### Q2 At school, my individual learning needs are met.



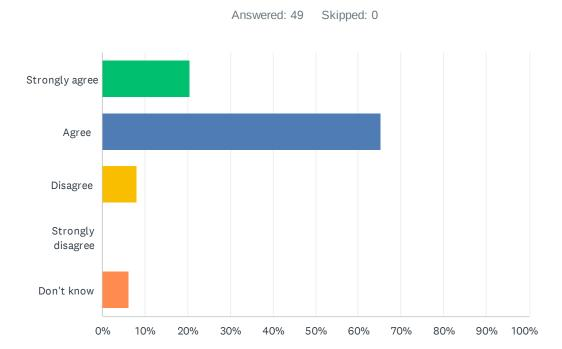
ANSWER CHOICES	RESPONSES	
Strongly agree	14.29%	7
Agree	81.63%	40
Disagree	4.08%	2
Strongly disagree	0.00%	0
Don't know	0.00%	0
TOTAL		49

#### Q3 At school, I'm encouraged to do my best.



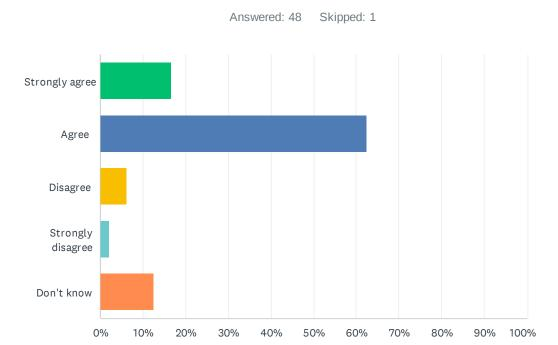
ANSWER CHOICES	RESPONSES	
Strongly agree	36.73%	18
Agree	59.18%	29
Disagree	4.08%	2
Strongly disagree	0.00%	0
Don't know	0.00%	0
TOTAL		49

#### Q4 I'm demonstrating growth in literacy.



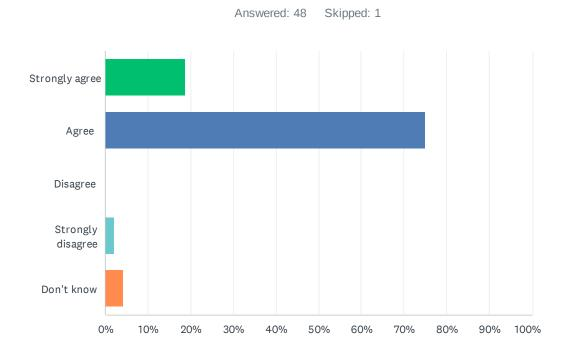
ANSWER CHOICES	RESPONSES	
Strongly agree	20.41%	10
Agree	65.31%	32
Disagree	8.16%	4
Strongly disagree	0.00%	0
Don't know	6.12%	3
TOTAL		49

#### Q5 I'm demonstrating growth in numeracy.



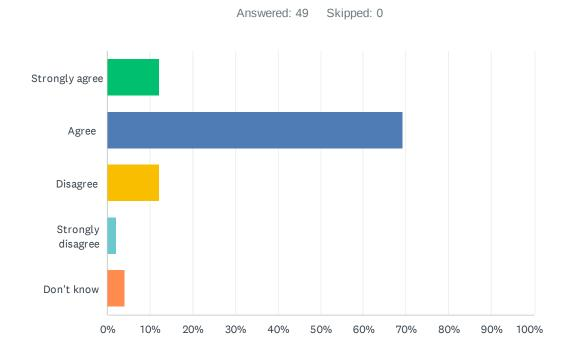
ANSWER CHOICES	RESPONSES	
Strongly agree	16.67%	8
Agree	62.50%	30
Disagree	6.25%	3
Strongly disagree	2.08%	1
Don't know	12.50%	6
TOTAL		48

## Q6 I have an understanding of First Nations, Métis and Inuit culture and history.



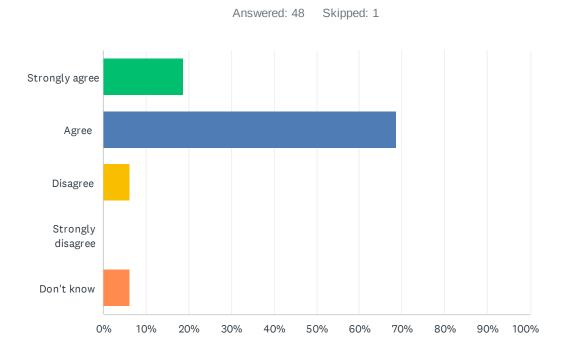
ANSWER CHOICES	RESPONSES	
Strongly agree	18.75%	9
Agree	75.00%	36
Disagree	0.00%	0
Strongly disagree	2.08%	1
Don't know	4.17%	2
TOTAL		48

## Q7 I'm learning the knowledge, skills and attitudes necessary to be successful in life.



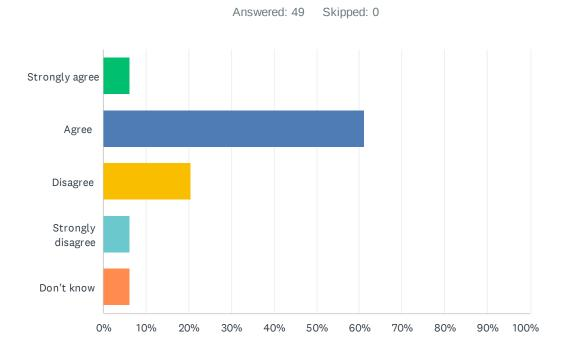
ANSWER CHOICES	RESPONSES	
Strongly agree	12.24%	6
Agree	69.39%	34
Disagree	12.24%	6
Strongly disagree	2.04%	1
Don't know	4.08%	2
TOTAL		49

#### Q8 I feel supported by my school as I prepare for life beyond high school.



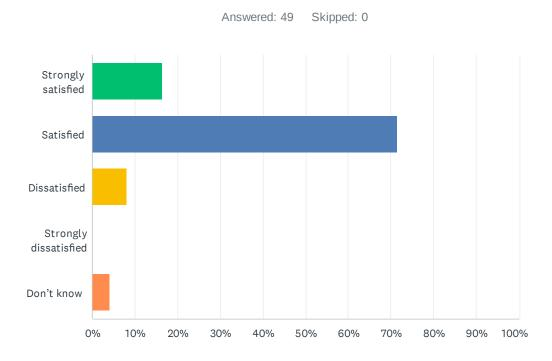
ANSWER CHOICES	RESPONSES	
Strongly agree	18.75%	9
Agree	68.75%	33
Disagree	6.25%	3
Strongly disagree	0.00%	0
Don't know	6.25%	3
TOTAL		48

#### Q9 I find my school work interesting and am engaged in my learning.



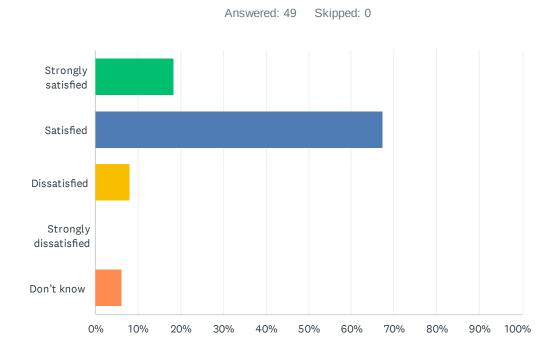
ANSWER CHOICES	RESPONSES	
Strongly agree	6.12%	3
Agree	61.22%	30
Disagree	20.41%	10
Strongly disagree	6.12%	3
Don't know	6.12%	3
TOTAL		49

## Q10 How satisfied are you with the quality of education you're receiving at your school?



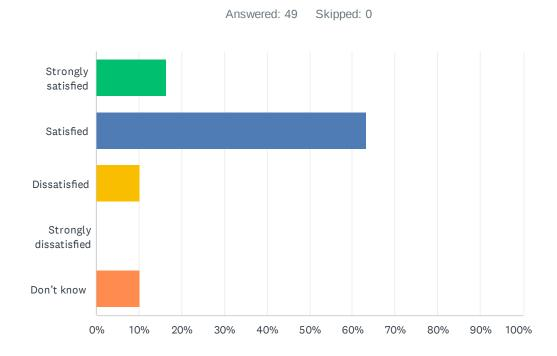
ANSWER CHOICES	RESPONSES	
Strongly satisfied	16.33%	8
Satisfied	71.43%	35
Dissatisfied	8.16%	4
Strongly dissatisfied	0.00%	0
Don't know	4.08%	2
TOTAL		49

#### Q11 How satisfied are you with the quality of teaching you're receiving?



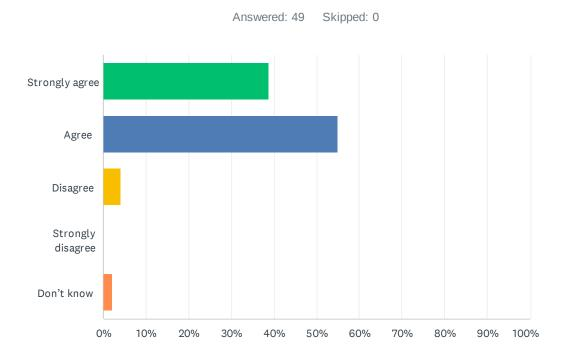
ANSWER CHOICES	RESPONSES	
Strongly satisfied	18.37%	9
Satisfied	67.35%	33
Dissatisfied	8.16%	4
Strongly dissatisfied	0.00%	0
Don't know	6.12%	3
TOTAL		49

#### Q12 How satisfied are you with the leadership at your school?



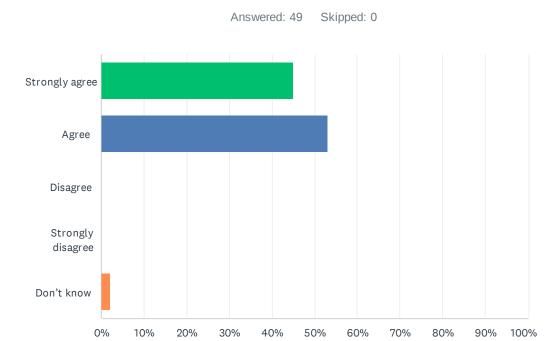
ANSWER CHOICES	RESPONSES	
Strongly satisfied	16.33%	8
Satisfied	63.27%	31
Dissatisfied	10.20%	5
Strongly dissatisfied	0.00%	0
Don't know	10.20%	5
TOTAL		49

## Q13 My school encourages students to be responsible, respectful and engaged citizens.



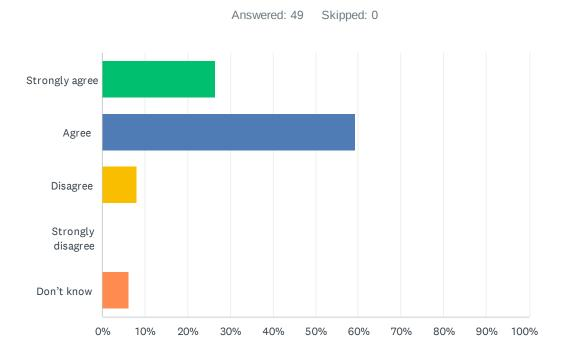
ANSWER CHOICES	RESPONSES	
Strongly agree	38.78%	19
Agree	55.10%	27
Disagree	4.08%	2
Strongly disagree	0.00%	0
Don't know	2.04%	1
TOTAL		49

#### Q14 The staff at my school care about me.



ANSWER CHOICES	RESPONSES	
Strongly agree	44.90%	22
Agree	53.06%	26
Disagree	0.00%	0
Strongly disagree	0.00%	0
Don't know	2.04%	1
TOTAL		49

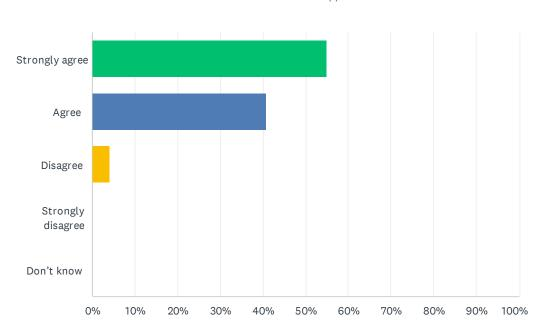
## Q15 My school expects students to behave responsibly, and if not, they're dealt with fairly.



ANSWER CHOICES	RESPONSES	
Strongly agree	26.53%	13
Agree	59.18%	29
Disagree	8.16%	4
Strongly disagree	0.00%	0
Don't know	6.12%	3
TOTAL		49

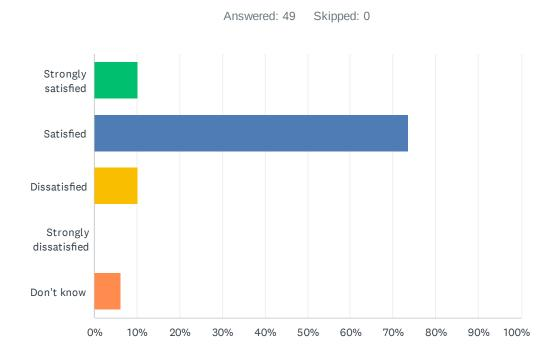
### Q16 My school is safe.





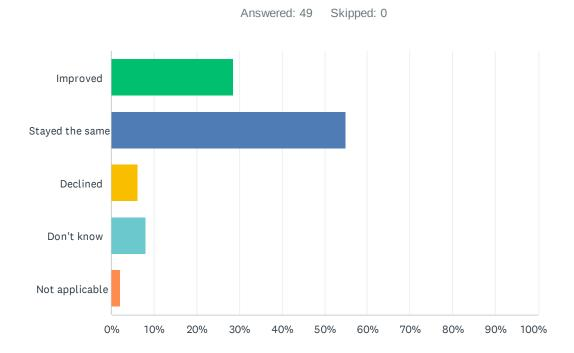
ANSWER CHOICES	RESPONSES	
Strongly agree	55.10%	27
Agree	40.82%	20
Disagree	4.08%	2
Strongly disagree	0.00%	0
Don't know	0.00%	0
TOTAL		49

## Q17 How satisfied are you with the resources available to support your learning?



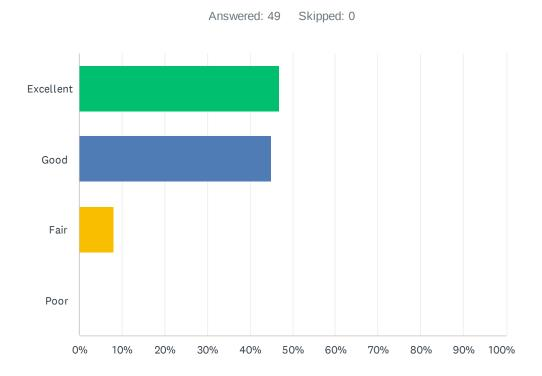
ANSWER CHOICES	RESPONSES	
Strongly satisfied	10.20%	5
Satisfied	73.47%	36
Dissatisfied	10.20%	5
Strongly dissatisfied	0.00%	0
Don't know	6.12%	3
TOTAL		49

## Q18 In your opinion, has the quality of education you've experienced improved, stayed the same or declined in the past three years?



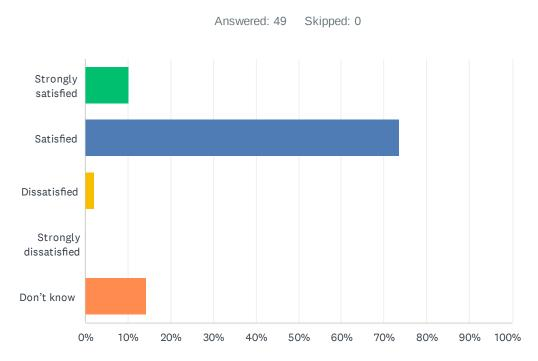
ANSWER CHOICES	RESPONSES	
Improved	28.57%	14
Stayed the same	55.10%	27
Declined	6.12%	3
Don't know	8.16%	4
Not applicable	2.04%	1
TOTAL		49

#### Q19 How do you rate the physical condition of your school?



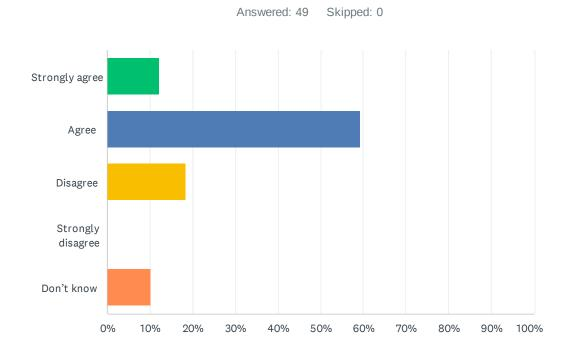
ANSWER CHOICES	RESPONSES	
Excellent	46.94%	23
Good	44.90%	22
Fair	8.16%	4
Poor	0.00%	0
TOTAL		49

Q20 How satisfied are you with the opportunities provided for your parents and caregivers to be involved in your education? Refer to the EIPS Parent Engagement overview for examples of involvement and engagement opportunities that help support student success.



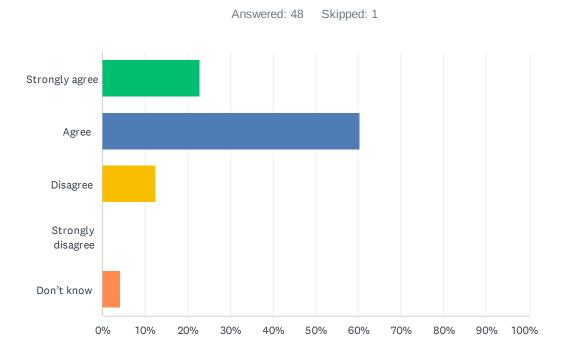
ANSWER CHOICES	RESPONSES	
Strongly satisfied	10.20%	5
Satisfied	73.47%	36
Dissatisfied	2.04%	1
Strongly dissatisfied	0.00%	0
Don't know	14.29%	7
TOTAL		49

## Q21 Teachers keep me informed about my progress and achievement in my courses.



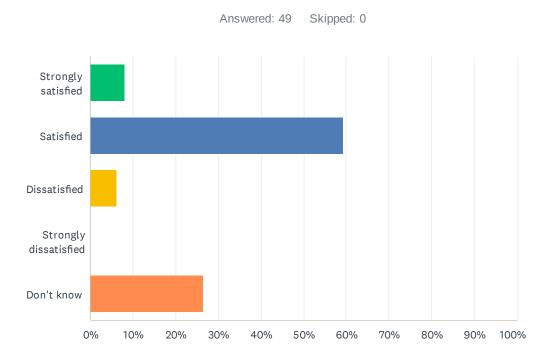
ANSWER CHOICES	RESPONSES	
Strongly agree	12.24%	6
Agree	59.18%	29
Disagree	18.37%	9
Strongly disagree	0.00%	0
Don't know	10.20%	5
TOTAL		49

# Q22 I can openly and honestly communicate with teachers, staff and students at my school.



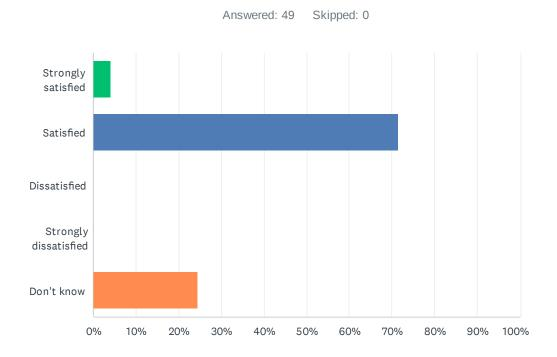
ANSWER CHOICES	RESPONSES	
Strongly agree	22.92%	11
Agree	60.42%	29
Disagree	12.50%	6
Strongly disagree	0.00%	0
Don't know	4.17%	2
TOTAL		48

# Q23 How satisfied are you with the Division's commitment to engaging stakeholders—including students—about matters that affect decision-making and public education?



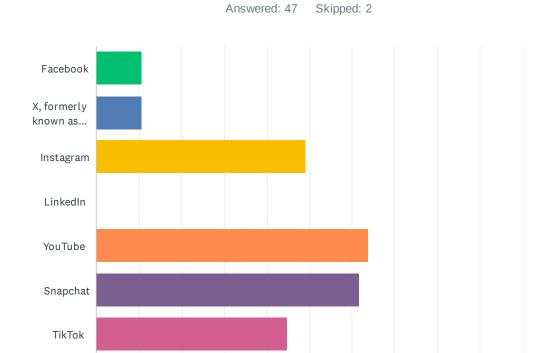
ANSWER CHOICES	RESPONSES	
Strongly satisfied	8.16%	4
Satisfied	59.18%	29
Dissatisfied	6.12%	3
Strongly dissatisfied	0.00%	0
Don't know	26.53%	13
TOTAL		49

# Q24 How satisfied are you with the Division's commitment to advocating for public education?



ANSWER CHOICES	RESPONSES	
Strongly satisfied	4.08%	2
Satisfied	71.43%	35
Dissatisfied	0.00%	0
Strongly dissatisfied	0.00%	0
Don't know	24.49%	12
TOTAL		49

# Q25 The Division and schools often share news and information on social media. Which of the following social media platforms do you use? Check all that apply.



Other, please specify

0%

10%

20%

30%

40%

50%

60%

ANSWER CHOICES	RESPONSES	
Facebook	10.64%	5
X, formerly known as Twitter	10.64%	5
Instagram	48.94%	23
LinkedIn	0.00%	0
YouTube	63.83%	30
Snapchat	61.70%	29
TikTok	44.68%	21
Other, please specify	23.40%	11
Total Respondents: 47		

70%

80%

90%

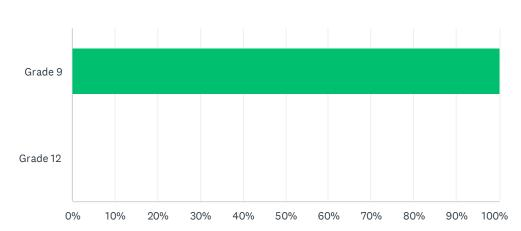
100%

#### 2023-24 EIPS Annual Feedback Survey: For Students

3	powerschool	3/14/2024 10:25 AM
4	bright space	3/14/2024 10:24 AM
5	powerschool	3/14/2024 10:23 AM
6	Powerschool	3/14/2024 10:23 AM
7	safari and other websites	3/14/2024 10:20 AM
8	pintrest	3/14/2024 8:23 AM
9	messenger	3/14/2024 8:21 AM
10	gmail	3/14/2024 8:20 AM
11	pinterest	3/14/2024 8:20 AM

## Q26 What grade are you currently in?





ANSWER CHOICES	RESPONSES	
Grade 9	100.00%	49
Grade 12	0.00%	0
TOTAL		49